CRAFTED PRECIOUS METALS DEALERS







INDEX

Page 3 Who needs a Crafted Precious Metals Registration

Page 4 Submitting a New Application

Page 5 What are the requirements?

Page 6 Submit application for renewal

Page 12 How to print your registration

Page 17 General Information





As defined in Chapter 1956 of the Texas
Occupations Code, a crafted precious metal
dealer is a person registered to engage in the
business of purchasing and selling precious
metal items, except for: coins, bars,
commemorative medallions, or items that the
dealer purchases for 105% or more of scrap
value.



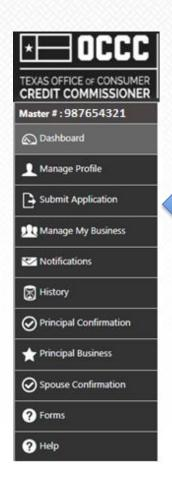
The application must include the following information and any other information required by the OCCC. All questions must be answered.

- (1) Responsible persons. The application must list the person responsible for the day-to-day operation of the applicant's permanent registered location and a responsible person for each temporary location.
- (2) Assumed names. For any applicant that does business under an "assumed name" as that term is defined in Texas Business and Commerce Code, § 71.002, the applicant must provide all assumed names used.
- (3) Permanent registered location required. A dealer must have at least one, and may have more than one, permanent registered location. If none of a dealer's locations satisfies the permanent registered location definition contained in § 85.1001 of this title (relating to Definitions), the dealer must designate one location to be the permanent registered location.
- (4) Temporary locations. For each temporary location, the dealer must provide the approximate dates of operation at each temporary location.

Title 7, Chapter 85, Texas Administrative Code

Chapter 1956, Texas Occupations Code: Metal Recycling Entities





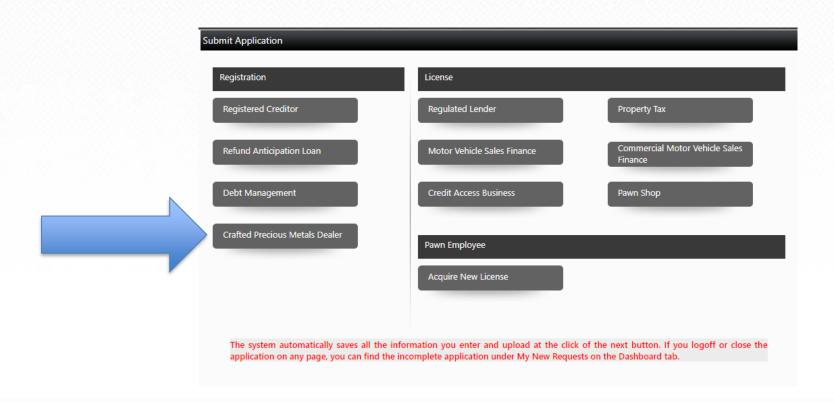
- As CPMD transitions from DPS to OCCC, new applicants and renewals will be required to submit a Crafted Precious Metal Dealer application
- After you have received an email confirming the activation of your new account in ALECS, log in and select submit application.

Don't have an ALECS account?

Click here: <u>CREATE ALECS ACCOUNT</u>



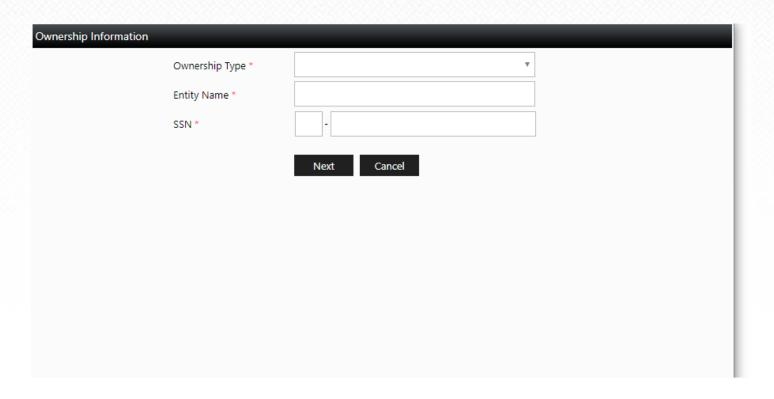
 New applicants and renewals must submit a Crafted Precious Metal Dealer application





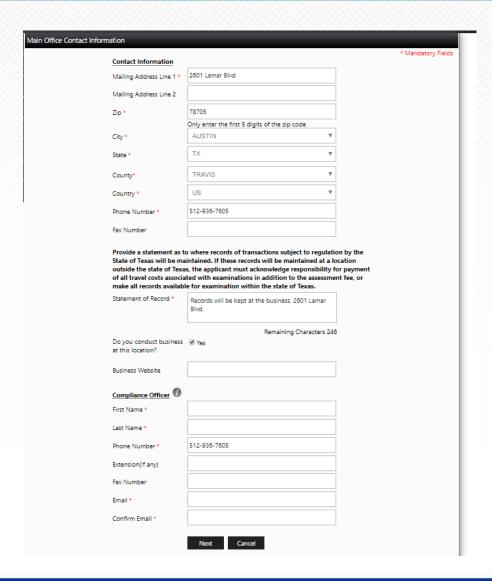
Complete the information requested.

Ownership Type - Sole proprietors will enter their social security number. Entities (LLC, Corporation, Partnerships, etc) will enter a Federal Employer Identification Number (FEIN)



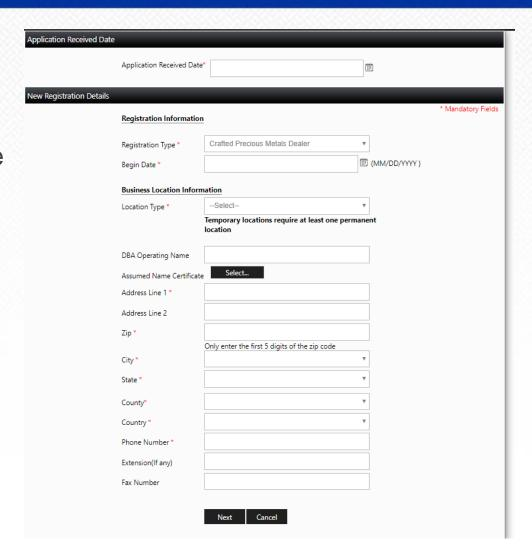


 Complete all mandatory fields and hit next.



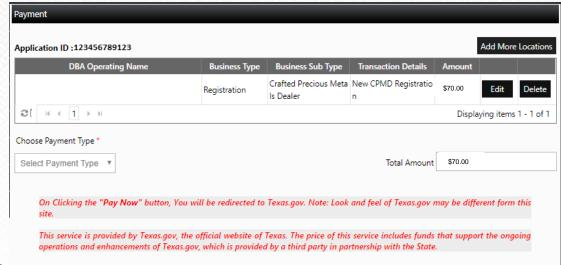


- If you are using a DBA, type in the DBA and attach the assumed name certificate from the county clerk (sole propiertor or partnerships) Or Secretary of state (LLC's, Corps & other entities not listed from the county clerk) by clicking select.
- When all mandatory fields are complete, hit next.





- The fee for new applicants and renewals is \$70.00.
- The application is automatically approved.
- Choose the payment type, read the statement and if you agree select the checkbox and hit Pay Now.
- Hitting Pay Now will redirect you to a third party company. If you experience issues processing your payment on the NIC page please contact 512-651-9300



By selecting this checkbox, I swear or affirm that I have voluntarily executed this application and: (1) have read and understand the terms and instructions for this application; (2) all answers made in the application are true, correct, and complete and are made for the purpose of securing the license(s)or registration(s) indicated herein;(3) the applicant is of good moral character, good business repute, and possesses the character and general fitness necessary to warrant belief that the applicant will operate the business lawfully and fairly within the provisions of the Texas Finance Code.(4) I understand that I am subject to administrative, civil, or criminal penalties if I give false or misleading answers;(5) I understand that false or materially incomplete answers are grounds for denial;(6) I have read and understand applicable federal and state laws, and will be in compliance with those laws at all times;(7) I promise to keep the information contained in this form current and to file accurate supplementary information on a timely basis; and(8) No action, fact, or information has changed that would have required a materially different answer than that given in the last new or transferred license application

WARNING: The TEX. PENAL CODE, Sec. 37.10 provides that providing false information to a governmental agency may be a third-degree felony offense punishable by not more than ten (10) years in prison or nor more than one (1) year in a community correctional facility. In addition to imprisonment, a fine of up to \$10,000 may also be imposed.

The Office of Consumer Credit Commissioner obtains information from this form and certain third-party sources. With few exceptions, you may review and correct the information we collect. To find out more about the information we collect or to make an open records request, contact our Public Information Officer at 512-936-7639 or public.information@occc.state.bx.us.

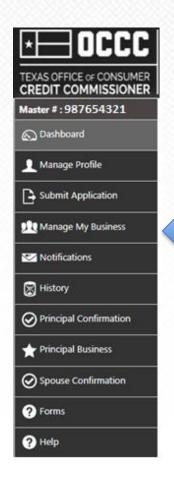
Pay Now

CRAFTED PRECIOUS METALS DEALERS:

HOW TO PRINT YOUR REGISTRATION CERTIFICATE







 Once you have completed the application process, select Manage My Business from your Dashboard.

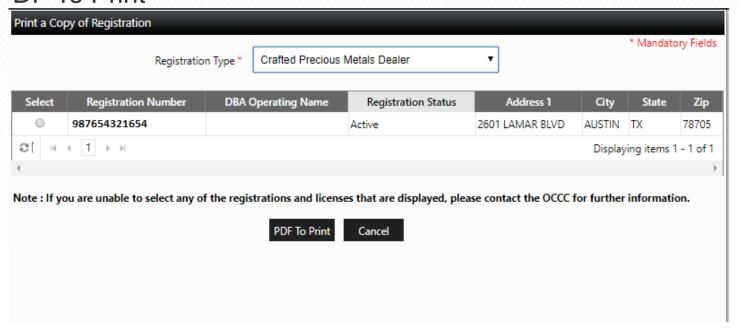


 Select Print Registration





- From the Registration Type dropdown, select Crafted Precious Metals Dealer
- Select the radio button for your registration
- Hit PDF To Print





Your registration certificate will display as the sample below:





- To access public records and reports from registrations completed in the DPS system email <u>licensing@occc.texas.gov</u>.
- For the registration display requirements click here: <u>Registration</u> <u>Display</u>
- For Transaction Report Form and Records click here: <u>Transaction</u> <u>Report Form and Records</u>
- For the submission of reports click here: <u>Submission of Report Form</u> and <u>Records</u>



Questions? licensing@occc.texas.gov